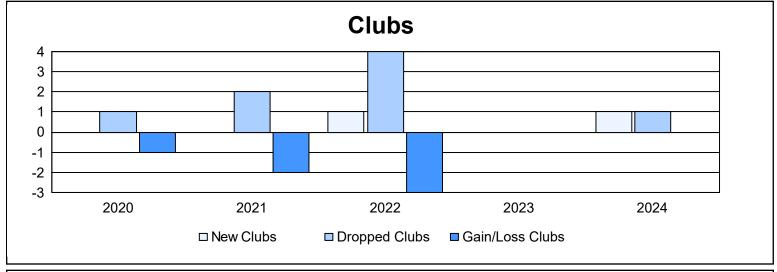
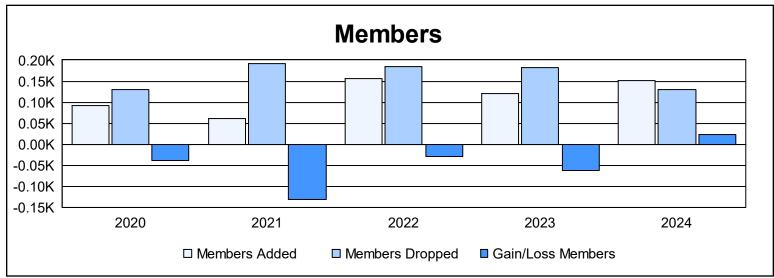
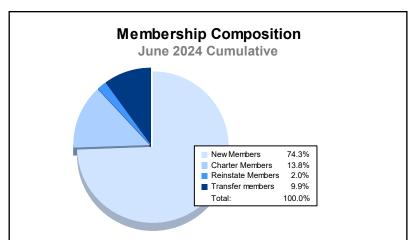
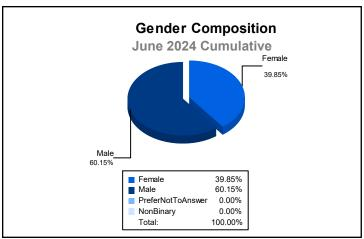
District 13 OH7 As of June 2024 Cumulative

Year	New Clubs	Dropped Clubs	Gain/ Loss Clubs	New Members	Charter Members	Reinstate Members	Transfer Members	Total Member Added	Total Members Dropped	Gain/ Loss Members
2019-2020	0	1	-1	62	1	21	8	92	130	-38
2020-2021	0	2	-2	52	1	4	4	61	192	-131
2021-2022	1	4	-3	116	32	5	2	155	184	-29
2022-2023	0	0	0	104	0	11	5	120	182	-62
2023-2024	1	1	0	113	21	3	15	152	130	22
Average	0	2	-1	89	11	9	7	116	164	-48









MBR0065 Page 2 of 2 8/14/2024 5:22:45PM